

Deep UV LED - 275nm

3030 series (CUD7QF1A) CUD7QF1A





Product Brief

Description

- CUD7QF1A is a deep ultraviolet light emitting diode with peak emission wavelengths from 270nm to 280nm.
- The LED is sealed in EMC packages with a silicone mold.

Features and Benefits

- Deep ultraviolet LED
- SMT solderable
- Lead Free product
- RoHS compliant

Key Applications

Chemical and Biological analysis



Performance Characteristics

Table 1. Electro-Optical characteristics at 20mA

 $(T_a=25^{\circ}C, RH=30\%)$

	\ a	,
Symbol	Value	Unit
λр	275	nm
Фе[3]	1.9	mW
VF	6	V
Δλ	11	nm
2Θ1/2	125	deg.
	λρ Φe[3] VF Δλ	Symbol Value λp 275 Φe[3] 1.9 VF 6 Δ λ 11

Table 2. Absolute Maximum Rating

Doromotor	Symbol	Value			I In it
Parameter		Min.	Тур.	Max.	Unit
Forward Current	l _F	-	-	30	mA
Power Dissipation	P_{D}	-	-	220	mW
Operating Temperature	T_{opr}	- 30	-	60	°C
Storage Temperature	T_{stg}	- 40	-	100	°C
Thermal resistance (J to S) [5]	$R\theta_{J-S}$	-	44.7	-	°C/W

Notes:

1. Peak Wavelength Measurement tolerance: ±3nm

2. Radiant Flux Measurement tolerance: ± 10%

3. $\Phi_{\rm e}$ is the Total Radiant Flux as measured with an integrated sphere.

4. Forward Voltage Measurement tolerance: ±3%



Binning Structure

Table 3. Binning Structure , $I_F=20mA$

Main Ranks

	Y_1Y_2			$Y_3Y_4Y_5$			Y ₆	
	Wp [nm]	Radiant Flux [mW]		Vf [V]				
BIN	MIN	MAX	BIN	MIN	MAX	BIN	MIN	MAX
c2	265	275	Z12	1.2	1.5	а	5.0	5.2
c3	275	285	Z15	1.5	1.8	b	5.2	5.4
			Z18	1.8	2.3	С	5.4	5.6
			Z23	2.3	3.0	d	5.6	5.8
						е	5.8	6.0
						f	6.0	6.2
						g	6.2	6.4
						h	6.4	6.6
						i	6.6	6.8
						j	6.8	7.0

Table 4. Ranks:

Binning Code	Description	Unit
Y ₁ Y ₂	Peak Wavelength	nm
Y ₃ Y ₄ Y ₅	Radiant Flux	mW
Y ₆	Forward Voltage	V

Notes:

1. Peak Wavelength Measurement tolerance : ± 3 nm

2. Radiant Flux Measurement tolerance : \pm 10%

3. Forward Voltage Measurement tolerance : $\pm 3\%$



Fig 1. Spectrum, Ta=25°C, I_F=20mA

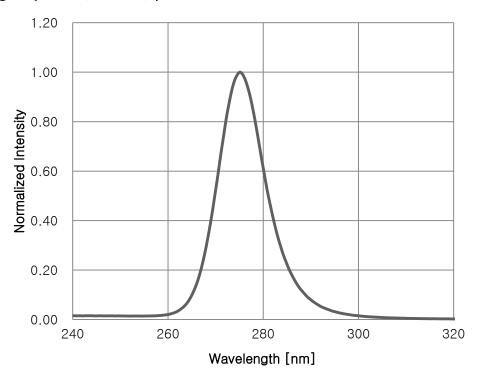


Fig 2. Forward Voltage vs. Forward Current, T_a=25°C

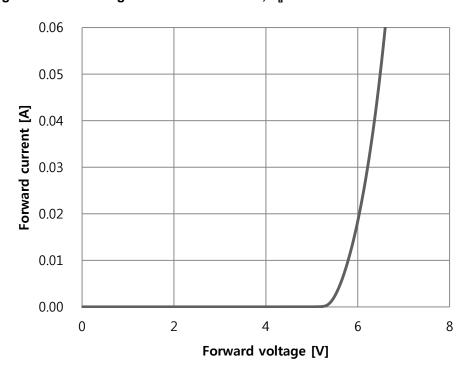




Fig 3. Forward Current vs. Relative Radiant Flux, T_a=25°C

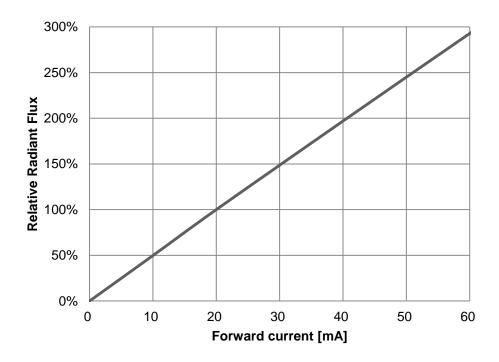


Fig 4. Forward Current vs. Peak Wavelength, T_a=25°C

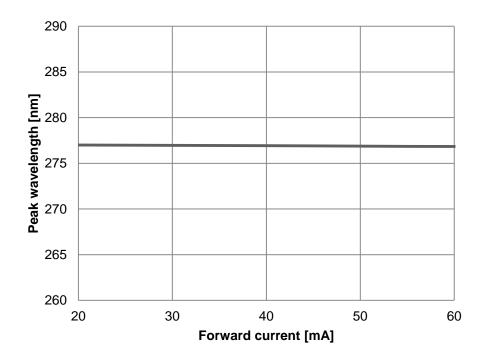




Fig 5. Ambient Temperature vs. Relative Radiant Flux, I_F=20mA

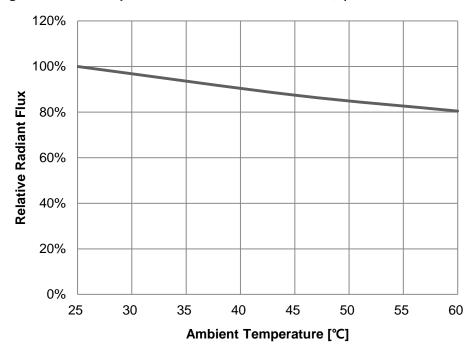


Fig 6. Ambient Temperature vs. Peak Wavelength, I_F=20mA

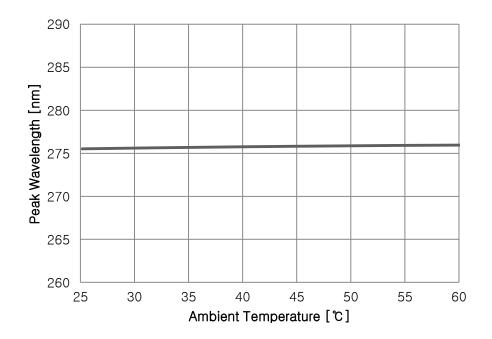




Fig 7. Ambient Temperature vs. Forward Voltage, I_F=20mA

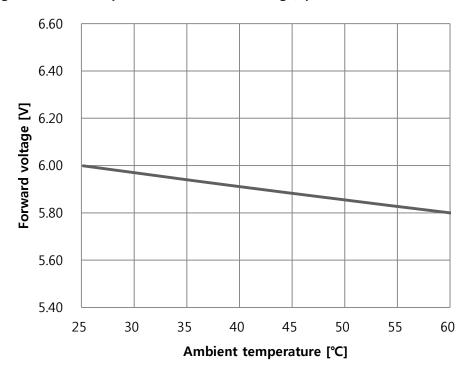
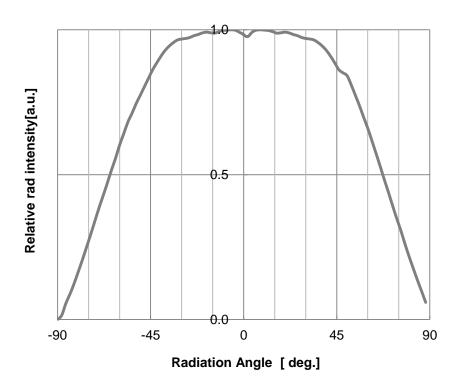
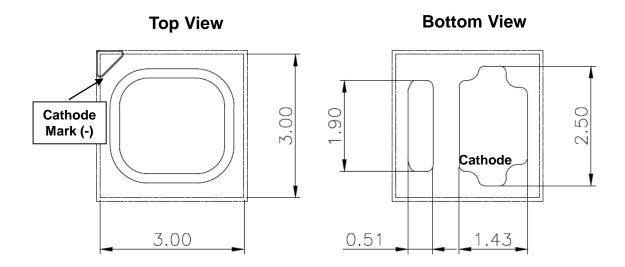


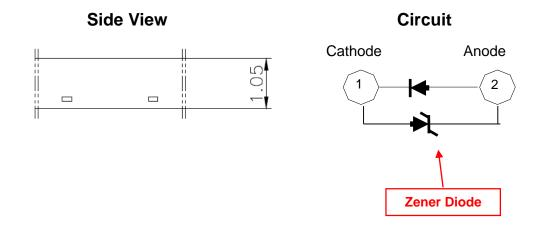
Fig 8. Typical Spatial Distribution, I_F=20mA





Mechanical Dimensions





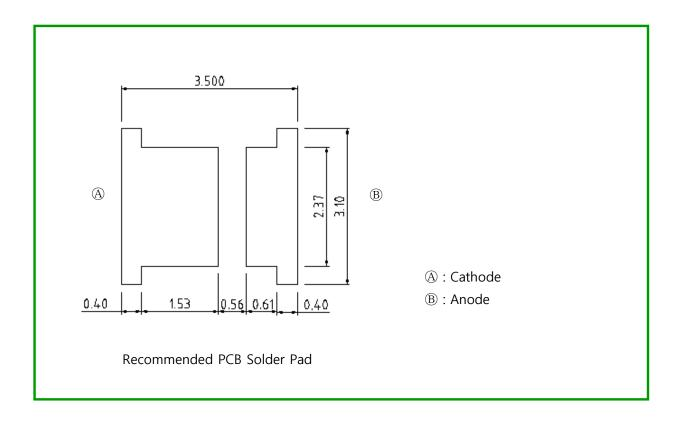
Notes:

[1] All dimensions are in millimeters.

[2] Scale: none



Recommended Solder Pad



Notes:

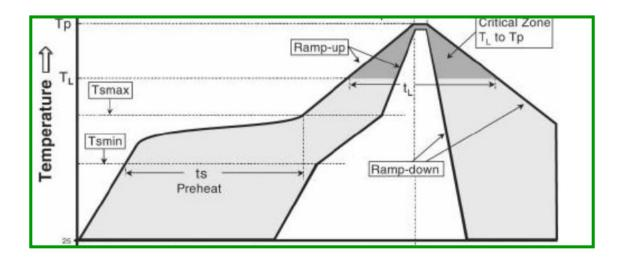
[1] All dimensions are in millimeters.

[2] Scale: none

[3] This drawing without tolerances is for reference only



Reflow Soldering Characteristics



Profile Feature	Sn-Pb Eutectic Assembly	Pb-Free Assembly
Average ramp-up rate (Ts_max to Tp)	3° C/second max.	3° C/second max.
Preheat		
- Temperature Min (Ts_min)	100 °C	150 °C
- Temperature Max (Ts_max)	150 °C	200 °C
- Time (Ts_min to Ts_max) (ts)	60-120 seconds	60-180 seconds
Time maintained above:		
- Temperature (TL)	183 ℃	217 °C
- Time (tL)	60-150 seconds	60-150 seconds
Peak Temperature (Tp)	215℃	260℃
Time within 5°C of actual Peak Temperature (t)2	10-30 seconds	20-40 seconds
Ramp-down Rate	6 °C/second max.	6 °C/second max.
Time 25°C to Peak Temperature	6 minutes max.	8 minutes max.

- * Caution
- 1. Reflow soldering should not be done more than one time.
- 2. Repairs should not be done after the LEDs have been soldered. When repair is unavoidable, suitable tools must be used.
- 3. Die slug is to be soldered.
- 4. When soldering, do not put stress on the LEDs during heating.
- 5. After soldering, do not warp the circuit board.
- 6. Recommend to use a convection type reflow machine with $7 \sim 8$ zones.



Precaution for Use

1) Storage

- To avoid moisture penetration, we recommend storing UV LEDs in a dry box with a desiccant. The recommended temperature and Relative humidity are between 5°C and 30°C and below 50% respectively.
- LEDs must be stored properly to maintain the device. If the LEDs are stored for 3 months or more after being shipped from SVC, a sealed container with a nitrogen atmosphere should be used for storage.
- Replace the remained LEDs into the moisture-proof bag and reseal the bag after work to avoid those LEDs being exposed to moisture. Prolonged exposure to moisture can adversely affect the proper functioning of the LEDs.
- The conditions of resealing are as follows: temperature is 5 to 40°C and Relative humidity is less than 30%

2) Handling Precautions

- VOCs (Volatile organic compounds) emitted from materials used in the construction of fixtures can discolor them when exposed to heat and photonic energy.
- In case of attaching LEDs, do not use adhesives that outgas organic vapor.
- Soldering should be done as soon as possible after opening the moisture-proof bag.
- Do not rapidly cool device after soldering.
- Do not apply mechanical force or excess vibration during the cooling process to normal temperature after soldering.
- Components should not be mounted on warped (non coplanar) portion of PCB.
- Avoid touching the chips and the wire bonded parts.

3) Safety for eyes and skin

The Products emit high intensity ultraviolet light which can make your eyes and skin harmful, So do not look directly into the UV light and wear protective equipment during operation.

4) Cleaning

This device is not allowed to be used in any type of fluid such as water, oil, solvent, etc.

5) Others

- The appearance and specifications of the product may be modified for improvement without
- When the LEDs are in operation the maximum current should be decided after measuring the package temperature.
- The driving circuit must be designed to allow forward voltage only when it is ON or OFF. If the reverse voltage is applied to LED, migration can be generated resulting in LED damage.
- Do not handle this product with acid or sulfur material in sealed space.





•UV LEDs emit high intensity UV light. •Do not look directly into the UV light during operation.

This can be harmful to your eyes and skin.

 Wear protective eyewear to avoid exposure to UV light. Attach caution labels to your products which contain UV LEDs.

Avoid direct eye and skin exposure to UV light. Keep out of reach of children.